



## **OUR PRODUCT RANGE**

- PRE LAM PLYWOOD
- VENEER DOOR
- LAMINATED PLYWOOD
- MARINE PLYWOOD
- LAMINATED DOOR

IS 710



LRB GROUP (INDIA)



E-MAIL: Irbwoodindustries@gmail.com



MODERN



A collection of contemporary and classy PVC surfaces











## EASY TO CLEAN

Our laminate surfaces promote good hygiene as it takes no special effort to clean them. Simple cleaning methods can be used to effortlessly clean the surfaces.



### BORER RESISTANT

Don't live with the fear of borers ruining your beloved furniture and surfaces. Our laminate surfaces are specially treated to be borer resistant.



### TERMITE RESISTANT

Termite infestation is a real threat to modern furniture, but not when you have Watwin laminate surfaces. Our exclusive surfaces are completely termite resistant.



ш


### WATER RESISTANT

Every laminate surface featured in our collection stays protected from excess water, moisture and humidity due to their high water resistance properties.



## ENVIRONMENT FRIENDLY

Watwin laminate surfaces are manufactured using wood acquired from sustainable resources, which makes this an environment friendly offering.





PVC COLLECTION 2020-21



interiors. The company has made a mark on the industry with it being among the top manufacturers and suppliers of various products i.e. PVC laminates, Acrylic sheets (Anti Scratch), Designer Laminates, Prelam Plywood, Laminated Plywood, Laminated Door, Veneer Door, and Marine Plywood.

Design for Perfection

We have built this comprehensive product range on the foundation of high-quality raw materials and the use of advanced technology in production. Our products are best in terms of quality, designs, durability and dependability. With a variety of styles, attractive designs and colors to choose from, our products are widely used in all commercial, residential as well as industrial establishments.

We are a quality-focused organization, where the clients and their satisfaction always come first. To make sure we deliver on our client's expectations, we also specialize in providing product customization. According to the taste and preferences of our clients, we can fine-tune the designs, dimensions, colours, patterns, etc.

We strive to be the preferred brand of our clients day in and day out, which is why we always push to be extremely cost-effective and backed by clear business policies. And thanks to our broad distribution channels, we are proud to be offering flawless and quick deliveries to our esteemed clients all around.





Welcome to the world of Watwin where a verve of ecstasy surrounds you into enchantment and glory of high end demeanor. If you're the one who believes in leading a life of style, this is your perfect destination. Get ready to get mesmerized.



The enamoring air of RAVISHING DESIGNS

Be ready to be dazzled by wonderful designs and superior aesthetics.




The unique features of Watwin's latest range is irresistible and ingenuous in its making.





5001 | Grazed Beige



5002 | Grazed Black





The perfection and excellence of these laminates are exquisite.



Bohemian reign of


Choose laminate textures that create an air of ebullience and intriguing charm.







Contemporary Finesse that

CAPTIVA TES






5003 | Concentric Grey



5004 | Concentric Brown

3DAZZLE


The charm and resplendency of these textures creates a glorious ambience.





5005 | Dakota Choco





5006 | Dakota Coffee



5007 | Dakota Cream



Niche designs made for modern decors, create spaces that spell wonder.














5010 | Crimson Glass








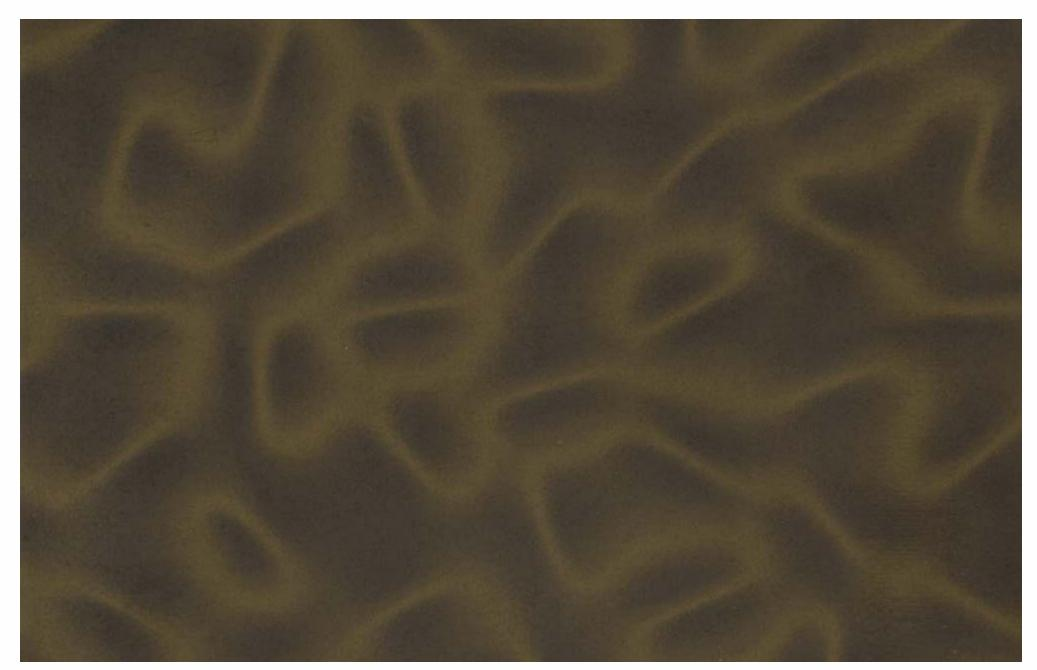


These laminate designs are sure to create an air of authenticity and reverberating positivity.






5011 | Charcoal Charlie

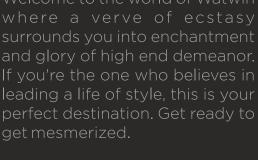



5012 | Clay Charlie



LUXURIANCE

The comforting air of retro reign with its ethereal grace enamors.







The enamoring air of RAVISHING DESIGNS

Be ready to be dazzled by wonderful designs and superior aesthetics.


## POISED PATTERNS







11006 | Product Name



Presenting a class of LUXURIANCE


The comforting air of retro reign with its ethereal grace enamors.





Choose laminate textures that create an air of ebullience and intriguing charm.






11001 | Product Name



11002 | Product Name


# POISED PATTERNS

Niche designs made for modern decors, create spaces that spell wonder.






11004 | Product Name






The comforting air of retro reign with its ethereal grace enamors.



The versatile demeanor of these latest designs will create a space of stupendous vigor within your surroundings. Get swayed by the splendid designs that are specifically created to tempt you for more with the best solutions and superior performance.



A superior edge of

EXCELLENCE

Watwin laminate designs give you complete fulfillment with extraordinary designs.




Stay surrounded by radiant

GRA Make yourself comfortable amidst the radiant grace of this collection.



3001 | Alpha Off-white



3002 | Alpha Beige



3003 | Alpha Grey



3004 | Alpha Peach




Creating an ambiance of ravishing perfection, choose designs that have a realm of stylish splendor.






3008 | Alpha Green



3009 | Alpha Teal



3010 | Alpha Black











3011 | Alpha Grey



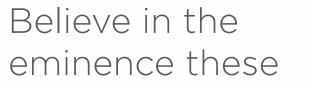
3012 | Alpha Khaki



3013 | Alpha Russet

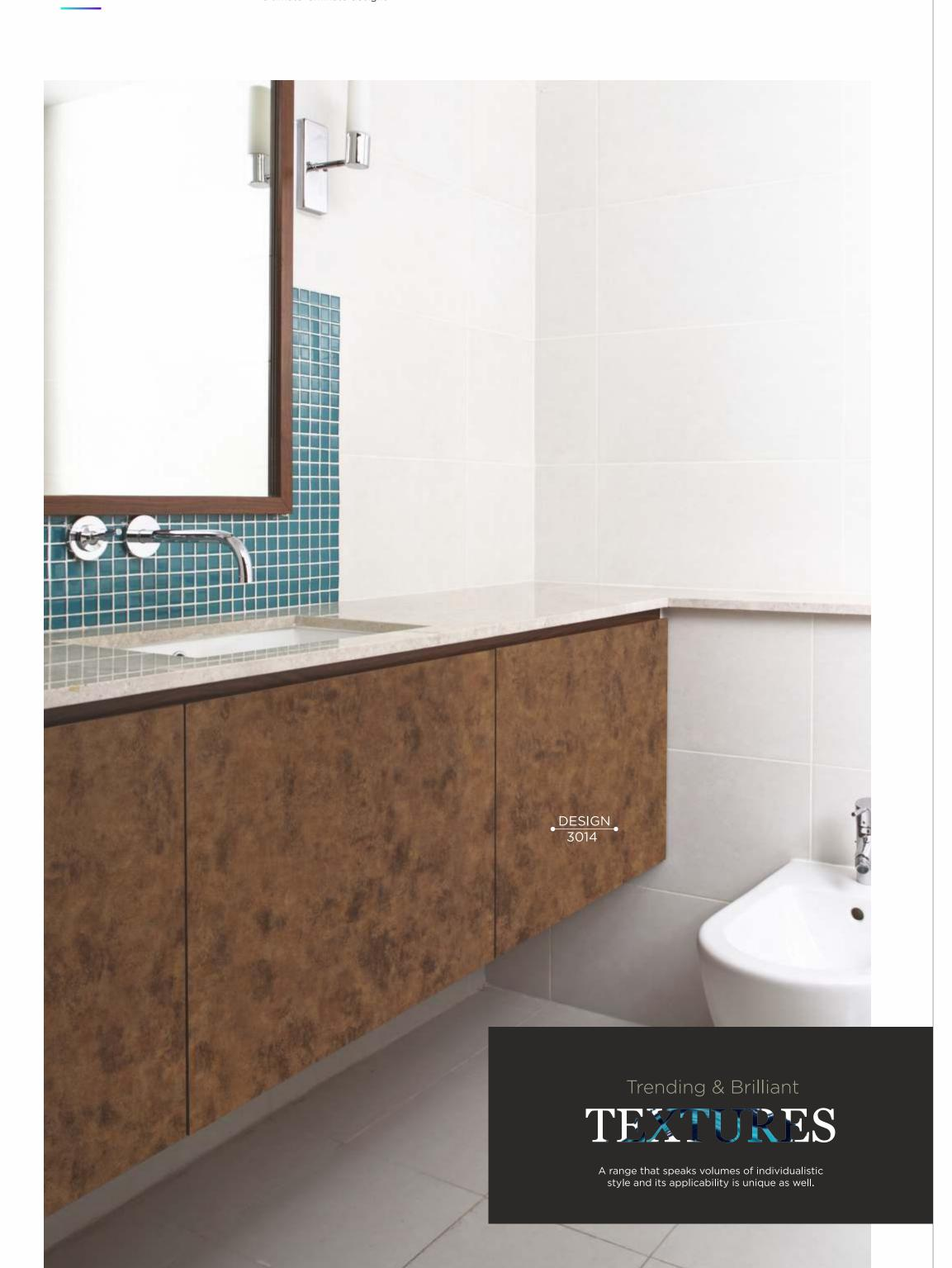


3007 | Alpha Onyx












3014 | Saharan Rust



3015 | Saharan Bronze







The natural feel of

BEAU TY






3017 | Dark Spruce



3016 | Martian Red



3018 | Dark Pine












3020 | Natural Teak



3021 | Detroit Wood

## The alluring edge of AESTHETICS

A charisma that intrigues your senses, here's a range that's made with intricate details of precision and perfection.

# MAVERICK




3022 | Bronze Pietra









3023 | Beige Brisk



3024 | Sienna Stone



3025 | Gris Stone

Turn your surroundings into an environment of classy touch and fantastic finesse.













3026 | Grey Vermont



3027 | Bronze Vermont



3028 | Vertical Dark



3029 | Vertical Light



3030 | Vertical Natura

The roots of ethnic beauty and its patterns that create are interesting blend of eternity and elegance, here's presenting a range that's created to change your spaces to eternal abodes of beauty and exuberance.








Give way to laminate designs that have magnificent streaks and that exude an aura of authenticity.




The elite poise of an ambiance of invigorating beauty dwells within a range of astounding grace.





2001 | Tuscany Marmo





2005 | Statuario Marble



2003 | Greek Marmo



The prominence of innovativeness and opulence is here with Watwin's ultimate range.






2002 | Portland Marmo



2004 | Carrara Marble

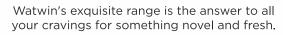


2006 | Cosmic Gold





2007 | Cosmic Beige








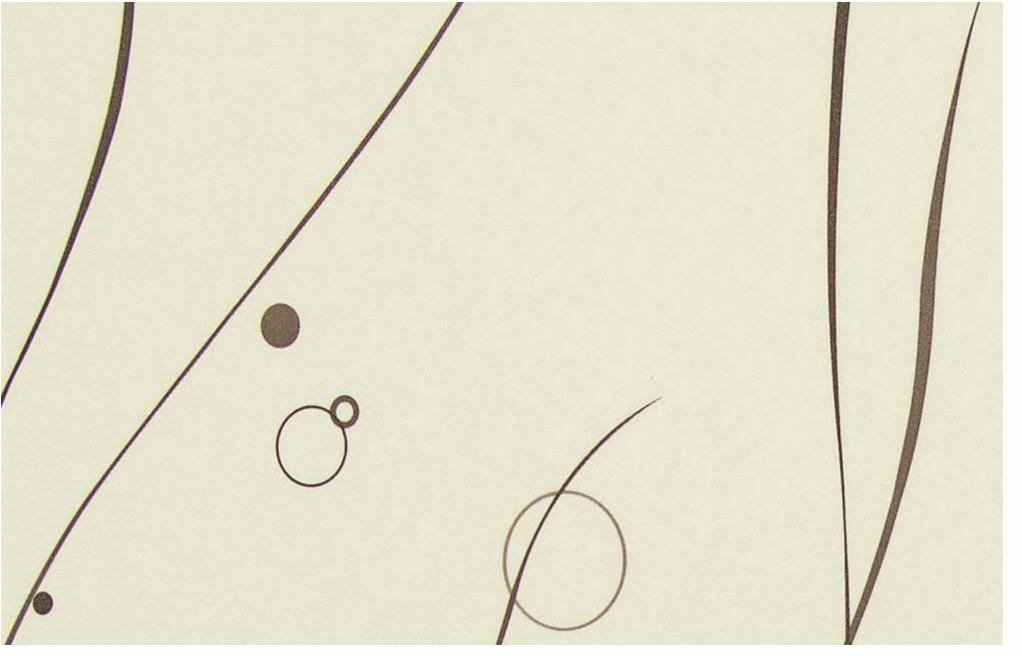




2009 | Leafy Dawn



2010 | Leafy Red




2011 | Brown Streaks



2012 | Purple Streaks


2008 | Leafy Black









What's for sure is a range of designs that will attract you for more.



2013 | Acacia Wood



2014 | Richmond Bark









2016 | Lily Glance




2018 | Carnation Glance

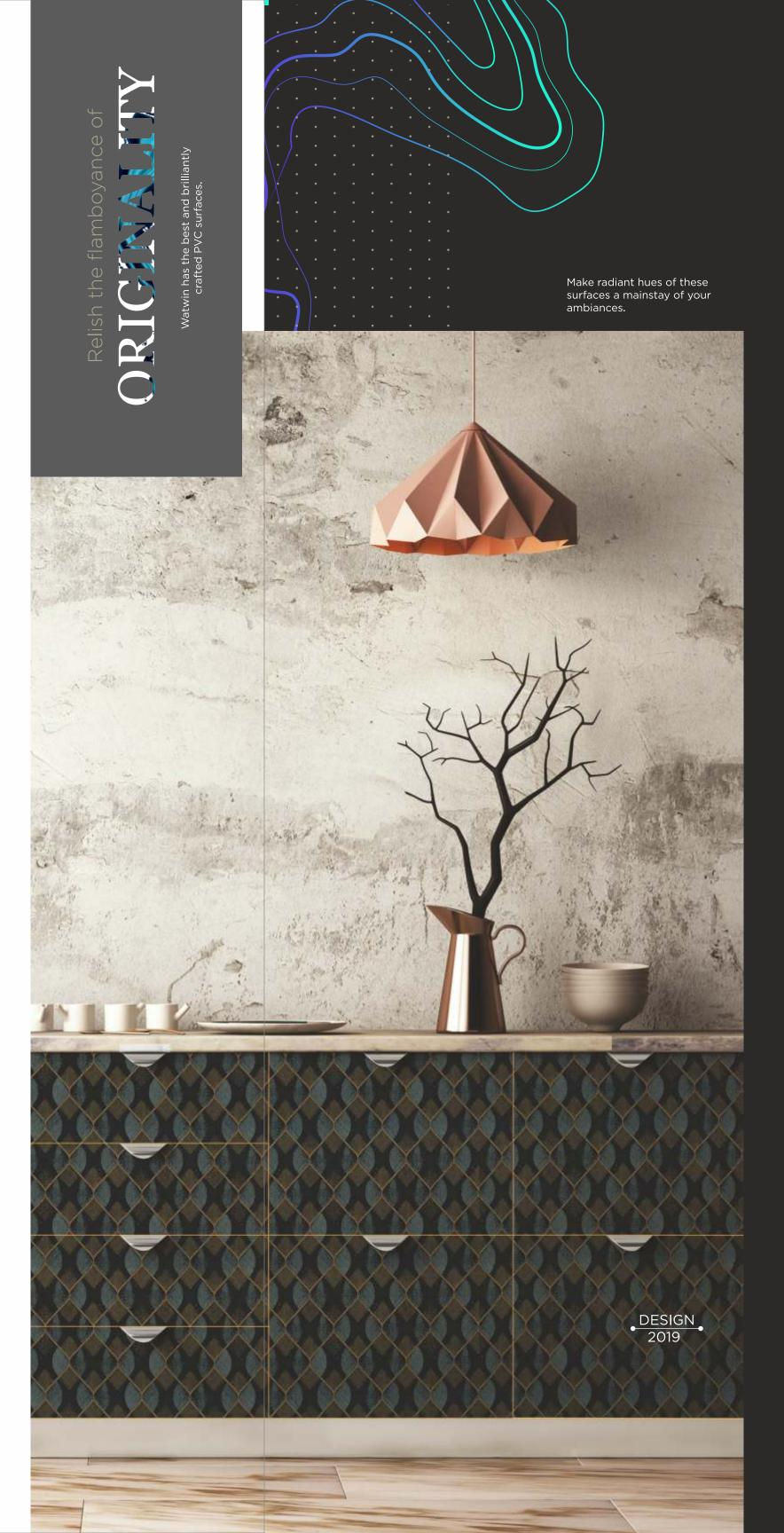




2017 | Rosy Glance



2019 | Diamond Dark










2021 | Venice Green



2022 | Venice Blue

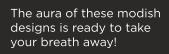



Be surrounded by the timeless enigma of these classy surfaces.

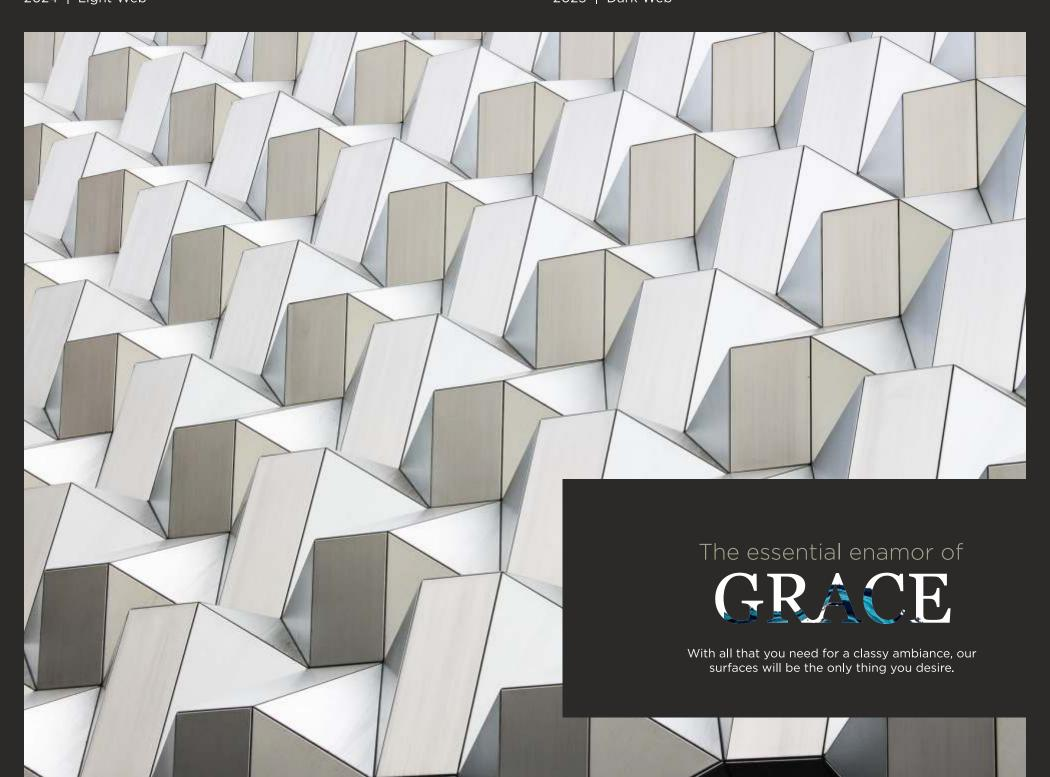





Watwin PVC laminates are ideal for varied applications.














Feel blissful, feel jubilant to the tee with Watwin's exquisite surfaces around you.



2015 | Iris Glance






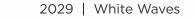


2027 | Golden Haze













Choose Watwin for your spaces to turn them into a realm of spectacularity.




Add colors of elegance and panache to your life with this fascinating collection. Each color tells a new tale. Each color represents a mood. Each color is made for your ambiance. Choose one or many, rest assured your spaces will feel elegant to the core



Lively vibrance of colored WONDERS

Celebrate your ambiance with a range of laminate textures and finishes that are simply mind-blowing,




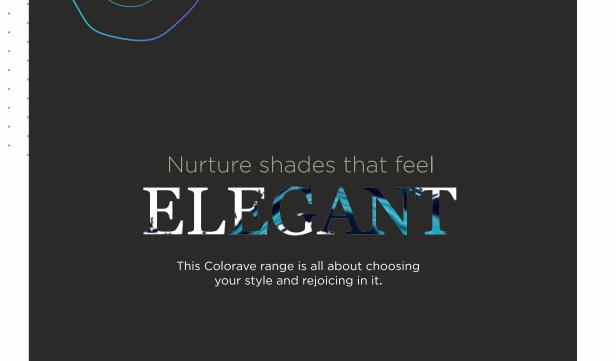






































1021 | Delta Star White

1024 | Delta Orchid

1017 | Delta White

1019 | Delta Sky Blue





1026 | Milan Red



1028 | Milan Blue

1029 | Milan Green





# Technical Specifications

Product Information:

Thickness: 1.25 mm

Standard size: 1220 mm x 2440 mm

Range: These elegant PVC Laminates come in a wide range of design, colors and finishes.

Adhesive: These laminates are easy to apply with the standard laminating system, including most of the conventional water and solvent based adhesives normally used with plastic laminates. We DO NOT recommend the use of heat activated adhesives.

**Lamination:** Proper substrates must be used and careful bonding procedures must be observed. Substrates should be of good quality plywood, PVC Board, high-density particle board, or high-quality fiber board. The face of the substrate must be smooth and free of grease, wax, dust, ships and other foreign matter. We DO NOT recommend any kind of coat like PU Base, melamine, lamination (wax) on our products.

Cutting & Machining: These laminates can be cut by using a sharp diamond blade cutter only. We recommend the use of smooth file to feather all the corner edges.

**Bending:** Kindly use a V-groove cutter to bend the sheets at 90° angle. For any difficulty please contact WATWIN.

Maintenance: Any cleaning agent containing acids, alkalis or abrasives should NOT be used to clean the laminate. Exposure to sunlight should be avoided.

Note: WATWIN warrants that all its products are free from manufacturing defects and perfectly fit for use in normal conditions. In case of any claim, the liability of the company is however limited to the cost of the product only. There may be batch to batch color variation. The sample swatches only represent the designs, colors, and finish. They do not represent the actual thickness.

KINDLY REMOVE THE PROTECTIVE FILM WITHIN 7 DAYS OF INSTALLATION OF LAMINATES

Disclaimer: The laminates in this catalogue may differ in color from the actual laminates.









Resistance against termite

infestation

2 

4

Ш





Product can be recycled

**FIRE RETARDANT** Does not spread flames



NON-TOXIC

Does not emit toxic gases or fumes

Resistance against borers



LEAD FREE Manufactured with 100% lead-free materials



Available in uniformly colored core options