vivre® WPC EXTERIOR PROFILE



vivre PANELS







TAP FOR A SURPRISE







SPECIFICATIONS & FEATURES

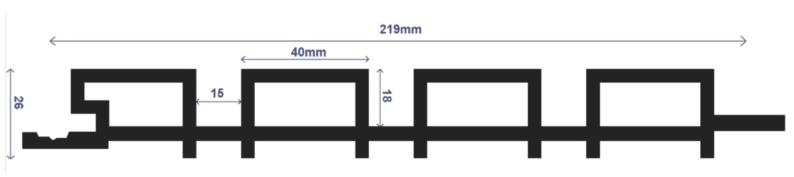
Core: Wood Plastic Composite (WPC)


Finished: Co-extrusion WPC Layer


Height: 9ft (2750mm)

Width: 8.62 inches (219mm)

Thickness: 26mm









VPEX 1
AFRICAN TEAK

ViVCE PANELS





VPEX 2 BURMA TEAK **vivre**PANELS

VIVIEPANELS



VPEX 3 WALNUT **VIVIE**PANELS





VPEX 4

SUPER MATT LIGHT GREY

VIVE PANELS

> VIVIE PANELS


> > vivre PANELS



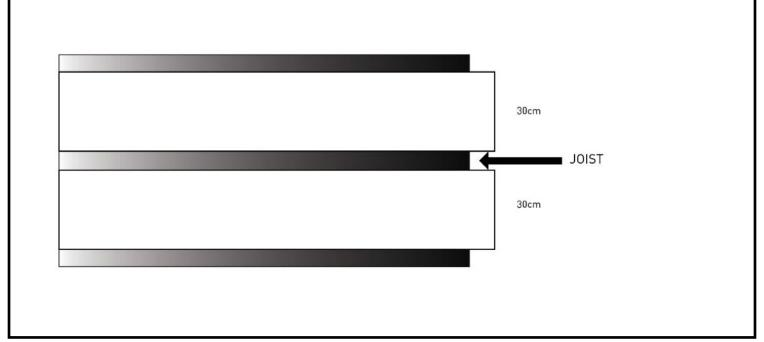
VPEX 5

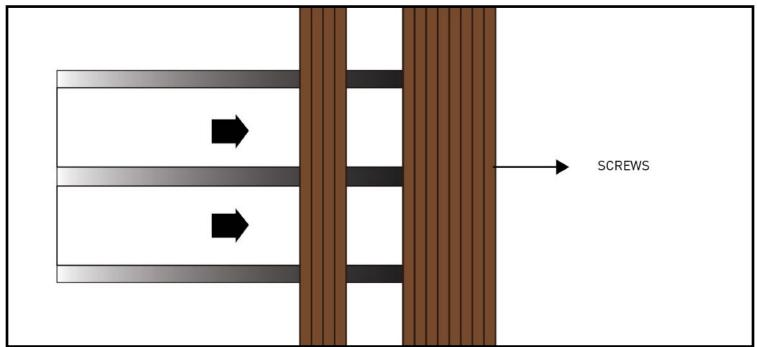
SUPER MATT ENGLISH GREY **VIVIE**PANELS

VIVICE PANELS



INSTALLATION PROCESS

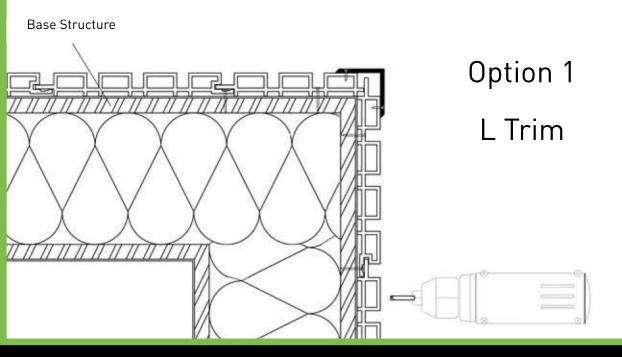




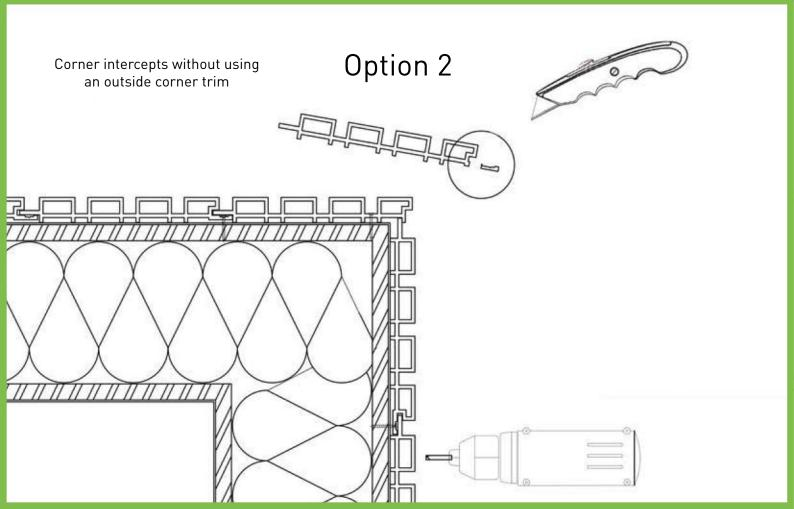
- Step 1- Panel the wall with the help of Joist, distance between the two joists / any other base should be 30cm 35cm.
- Step 2- Start with fixing the first piece of panel -: Drill the stainless steel screws at every 2 feet distance on the lower side of this first panel
- Step 3- Overlap the upper side of the second panel on the first panel.
- Step 4- Again, drill the screws on the lower of the second panel at every 2 feet distance
- Step 5- As we repeat this process you can see the screws are hidden and we get perfectly constant paneling

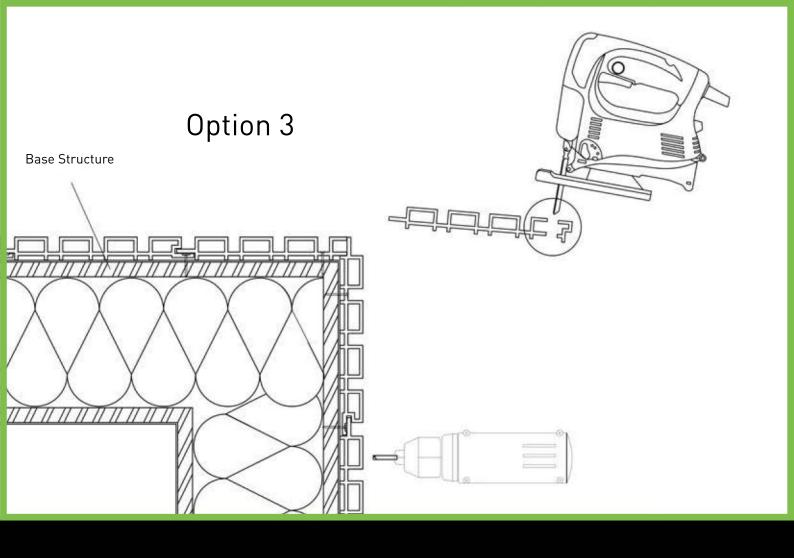


Corner Options

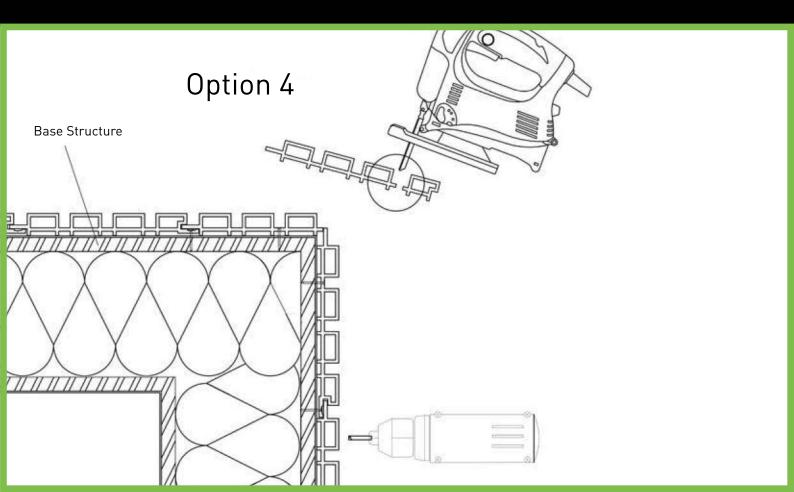



Architectural Corner Ideas






Architectural Corner Ideas












































PRODUCT CATEGORIES






- Flexible Plywood (MLH / Gurjan)
- Birch Plywood
- Rubberwood Finger Joint Board
- Keuring (Gurjan) Plywood
- Oriented Strand Board (OSB)
- Laminated (Melamine) Plywood
- MDF
- Insulated Softboard (Pin Board)
- Malaysian Solid Wood Door

- Teak Veneers
- Reconstituted Veneers
- Imported Veneers (< 4 mm)
- Exotic Veneers (.55+)





- Vivre PVC Foam Boards
- Vivre PVC Solid Doors
- Vivre PVC Grill Boards (CNC Jalis)

- Vivre Profiles
- Vivre PETG Sheets
- Evowood: Solid Wood Panels
- Vivre PVC Marble Sheets
- Vivre Louvers
- Vivre WPC Exterior Profiles

vivre PANELS





info@vivrepanels.com

www.vivrepanels.com



@VivrePanels



facebook.com/VivrePanels

Vivre products add natural beauty to your spaces. Colour variance, weave irregularities and shading that appears in these products are to enhance natural beauty and are not imperfections. Utmost care has been taken to provide accurate descriptions and technical specifications. Please excuse errors and omissions, if any. No guarantee / warranty of the product after installation (dimensional tolerance +/- 5 to 10%). Technical specifications and products are subject to change without prior intimation. Use same batch material to avoid colour variations. Vivre confirms that all products are free from manufacturing defects and perfectly fit for use in normal conditions.