

Scan this QR to download E-Catalog



STANDARDS HIGH



RANLAR

DECORATIVE PANEL

Manilam lagega to sirf yahi dikhega...

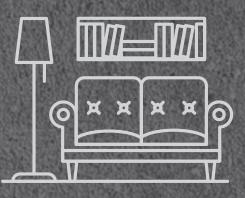
Artistica Collection Signature statements of style

ManiLam Laminates is a high-end resource for designers, architects and those with a passion for creating beautiful spaces. From modernist to minimalist, renaissance classic to avant-garde style ManiLam Laminate designs endeavour to provide an uncompromising level of quality and range for new projects, embellishments or refashioning décor.

The ManiLam Artistica Collection is a curated bouquet of laminate options selected for their vivid pattern, colour palette and grain detail. The collection offers an innovative blend of the finest Indian, Oriental and Western designs with over 300 unique laminate choices that can elevate and inspire imagination.

Chic subtle to underlined luxury, every ManiLam laminate can elevate your decor spaces into the realm of the iconic. An enduring ode to your signature statement of style.











"Making beautiful spaces a reality for everyone"



"Making classy interiors accessible to all by providing customers with a variety of interior decoration items in the most contemporary designs at the most affordable prices through the most convenient channels"

Manilam was founded with the dream to provide people with high quality interior decoration solutions at the right cost along with the right services. As an active member of a fast moving industry it becomes essential to stay updated with the trends and hence our collections are updated regularly and each folder is curated with a lot of care after thorough market research of latest trends and customer demands so that our customers always have the best options to choose from.

Manilam is committed to serve its stakeholders with best quality laminates. We believe that excellence is a by-product of sheer hard work, teamwork and commitment and the entire team at Manilam is working round the clock to turn its vision into reality.

Manilam lagega to sirf yahi dikhega...

MILESTONE

 \mathbb{C}

(III)

\bigcirc

)18

- Inception with Magnificent Collection with the Magnificent Collection and production of 1 million sheets



 $\langle \nabla \rangle$

9

- Increased production capacity from 1 million to 2 million

F

 \mathcal{O}

く-)

- Launched the Vogue Collection - Launched the Dwar Collection

- Increased production capacity to 3 million
- Launched the Artistica Collection and the Vogue Collection Second Edition in first online launch ever in the industry
- Launched the Magnificent Second Edition
- Set up Experience Centre/Depot at Bangalore



121

- Increased production capacity to 4 million - Launched Magnificent Collection Third Edition - Introduced new product - Shuttering Ply

- Set up Experience Centre/Depot at Delhi



- Increased production capacity to 5 million
- Launched the Magnificent Fabric Collection
- Launched Artistica Collection Second Edition
- Launched the Dwar Collection Second Edition - Set up Experience Centre/Depot at Chennai



DISPLAY CENTRES

Manilam strives to provide its customers with a holistic buying experience and this led to setting up of experience centres at various major cities throughout the country like Bangalore, Delhi, and Chennai. These experience centres allow the customers to view the entire collection and spend time with the product they are planning to buy, asking questions, understanding everything so that the end result matches with their expectations



Bangalore Experience Centre: 854/1 PP Industrial Area, Mysore Road, Deepanjali Nagar, Bangalore, Karnataka – 560026



Delhi Experience Centre: 2/36, Ground Floor, W.H.S, Kirti Nagar, Delhi – 110015

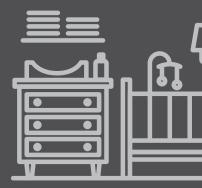


Chennai Experience Centre: Ground floor, old no 186/2, new no 313, Apparao Garden, Syndenhams Road, Choolai, Chennai - 600112

Manilam lagega to sirf yahi dikhega...

Artistica Collection Signature statements of style







The MANILAM Factor

DESIGN

Our designs are curated keeping in mind the latest trends and styles in the industry. A very thorough process of paper, texture and finish selection is employed to ensure that our customers can choose from the best out of the best.

PERFORMANCE

All of our products are made to manufacture with strong focus on quality and durability. The products are easy to maintain, scratch and stain resistant and provide complete worth of the price paid for them.

SERVICE

Not just high quality manufacturing but also high quality service is a priority for us. We listen close to all of our customers', channel partners' concerns and queries and work in unison with them to reach the best possible outcome.

AVAILABILITY

We make sure our products are available all across the country through our verified distributors, dealers and company depots at various locations all over the country to allow easy access at all times.



Designs to beautifully and





































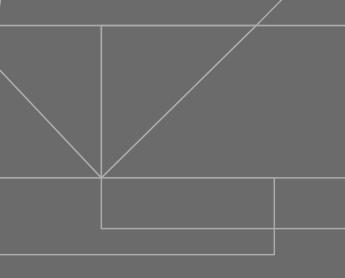








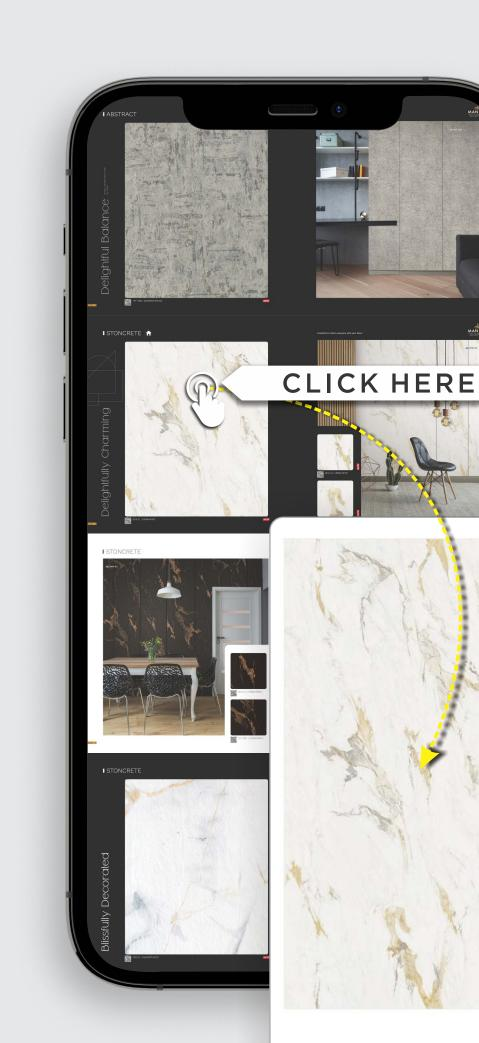
Development has allowed us to incorporate such innovative features into our range of laminates





Our Extensive Research &





- 1. Open downloaded e-PDF on any device.
- 2. Browse through our entire collection right on your fingertips.
- 3. Like a product or design? Click anywhere on the product to open its dedicated webpage.
- 4. Here you will find the following details about the

Product you chose:

- Full Sheet View
- Application Preview
- Available Textures
- Technical Details
- Option to send an enquiry
- 5. You can find the same information about all the products in the PDF by clicking on them.

o 2616 CREMA WHITE

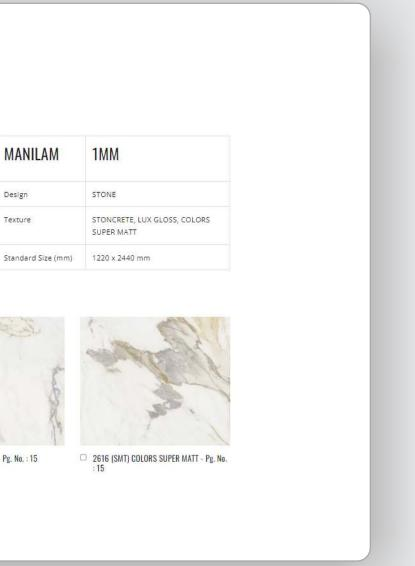


ANILAM	1MM
esign	STONE
exture	STONCRETE, L SUPER MATT
and and the stand	1000.0140

Select Your Texture








2616 (LG) LUX GLOSS - Pg. No. : 15

ADD TO MY WISHLIST **SHARE**







Designs that are created to make its mark

The latest Aristica Collection is all about individualistic statements of style that elevates your décor to a level of lavish class. Innovated with perfection and finesse in every detail, these textures are a celebration of style and premium luxury. Make signature style statements within your spaces with a choice that makes you proud and flaunt your décor flair fabulously.





ABSTRACT (ABS) 08-13 / 46-47 / 95 / 109



STONECRETE (SC) 16-29



LAVISH COPES (LC) 32-34



MODERN GREENS (MG) 35-37



ANTIQUE GROVE (AG) 38-41



NUBILE TREEN (NT) 42-45



NATURE'S GROVE (NG) 50-51



WOOD SENSE (WS) 52-53





GLITTER & SPARKLE (GS) 55



ELITE WOOD (EW) 58-59

URBANIA (UB) 60-61

URBAN VENZA (UV) 62-63

EARTHEN LOGS (EL) 66-67

NATURE REIGN (NR) 64-65

EXOTIC BARK (EB) 68-69

RUSTIC TOUCH (RT) 70-71



ALLURA VENEER (AV) 92-93



FABRICHE (FB) 94



SUEDE FINISH (SF) 102-105





CORINTH LEATHER (CL) 107



COLORS SUPER MATT 108



SOLIDS LUX GLOSS



SOLIDS SUEDE FINISH (SOLIDS SF) 112-113



LUX GLOSS (LG) 74-85 / 96-101

UNICORE (UC) 72-73




WOODEN TEXTURE (HORIZONTAL) 88-91















NEW



Ollectic endid $\overline{\bigcirc}$ S












ABSTRACT








ABSTRACT












ghtfully charming








2616 SMT | CREMA WHITE








NEW


NEW

<u>م</u> م Char ghtfully











Blissfully Decorated

Establish a decor with a finesse of subtlety



2703 LG | CALACATTA GOLD





2712 SMT | DUSKY VALLEY



NEW


A modish create fl; arkable Modernity Ren







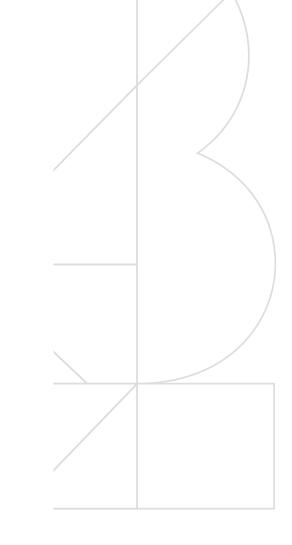
Creations to appeal every one and become a favourite







3012 SC | NAPLES PIETRA EDGE BANDING



\bigcirc ceful Elegana



3015 SC | CORSICA PIETRA EDGE BANDING












2613 SC | MILANO BLACK







2715 SC | VOLCANIC ASH (EXT)





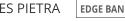



















NEW

■ 3018 SMT | GREY PIETRA EDGE BANDING









Textures and patterns to beautify your spaces














2601 LG | MILANO WHITE













2718 SMT | PRIMO GREY




2601 SMT | MILANO WHITE







UISILE VISION The bliss of elegant style where reave your home with these panels













2124 LC | COLUMBIAN WALNUT

NEW









LAVISH COPSE (ZERO TEXTURE)



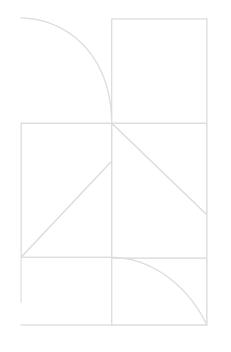


 Image: 1902 LC | PEPO WALNUT

 Image: 1902 LC | PEPO WALNUT



MODERN GREENS (ZERO TEXTURE)



Panels to ch of your hom Elegant Natu



²¹²⁴ MG | COLUMBIAN WALNUT





MODERN GREENS (ZERO TEXTURE)







2130 MG | CANYON PUMILA









2316 MG | BIRDSEYE MAPLE










ANTIQUE GROVE (ZERO TEXTURE)






Decorative & Contemporary Aura with our panels



Designs w and charm Refine Sfu





2136 AG | CATANIA OAK

Stylish creativi





ANTIQUE GROVE (ZERO TEXTURE)







NEW

2112 AG | ONYX PINE







NEW










NUBILE TREEN (ZERO TEXTURE)













NEW





■ NUBILE TREEN (ZERO TEXTURE)





2130 NT | CANYON PUMILA

NEW

2136 NT | CATANIA OAK

















I ABSTRACT






Authentic Flair

Forms and functions of designs made to create exemplary decors









2904 LG | SCANDINAVIAN THUNDER






INATURE'S GROVE (ZERO SYNCHRO) 🏫










I WOOD SENSE (ZERO SYNCHRO) 🏫
























3655 MS | WHITE



3682 MS | SILVER






3681 MS | BRONZE

Spellbind everyone who enters your home

Delight in the view of your new decor with our panels



3676 MS | COPPER




GLITTER & SPARKLE


Bohemian Range to emanate charisma

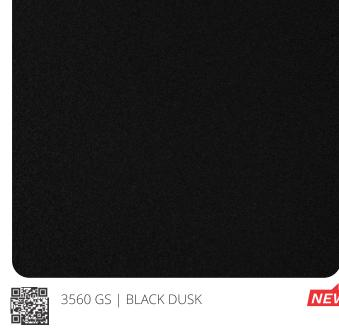
Give way to exuberance with elegant and exemplary laminate textures





3701 MGS | WHITE MOSAIC







NEW

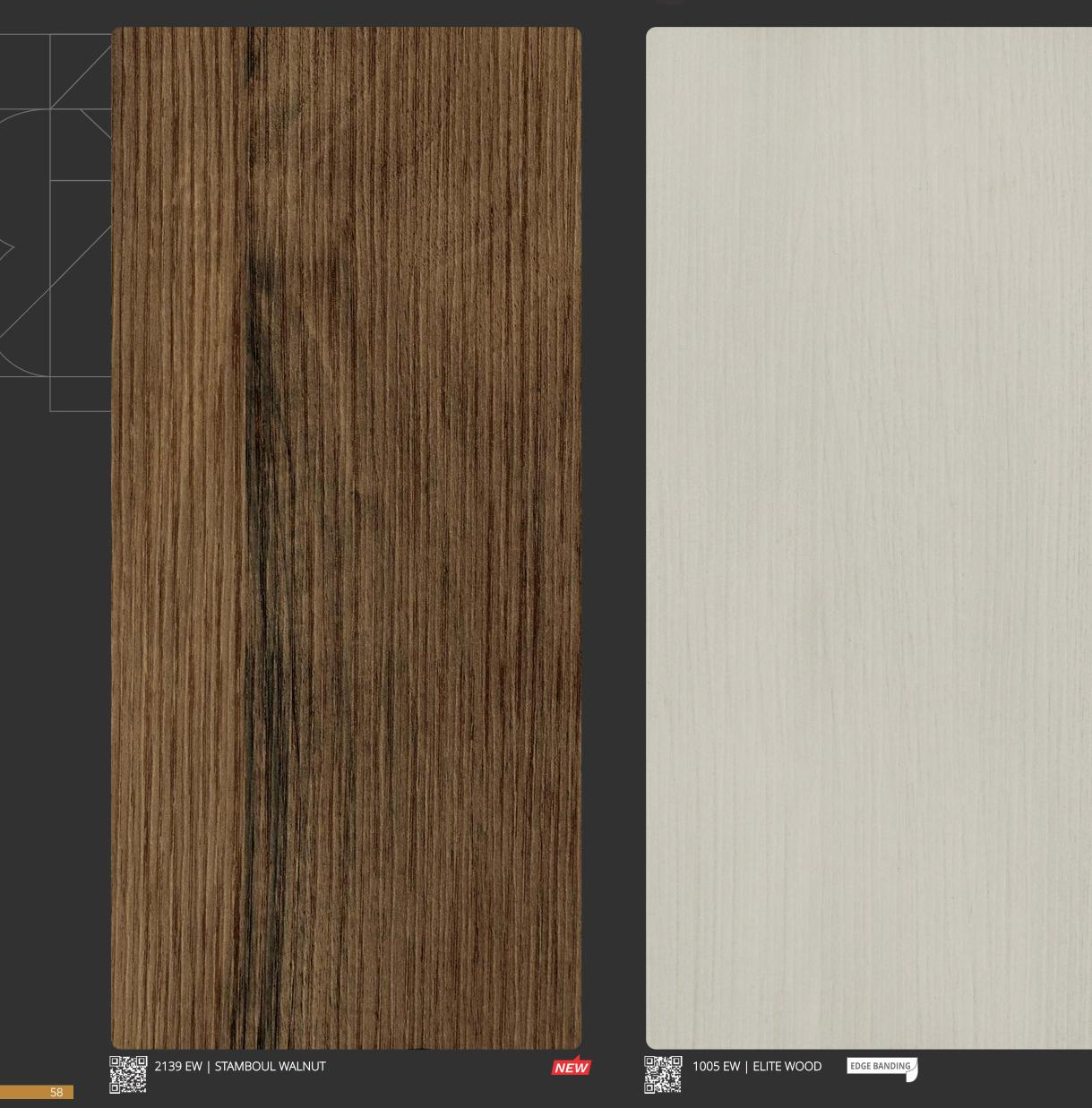






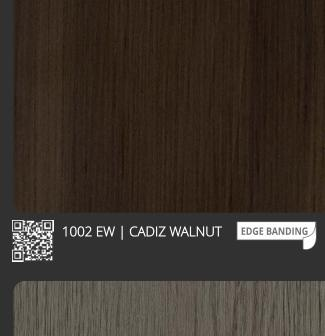



ELITE WOOD (ZERO TEXTURE)

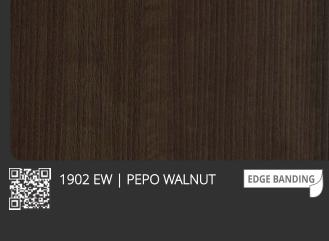


Mesmerizing Realm









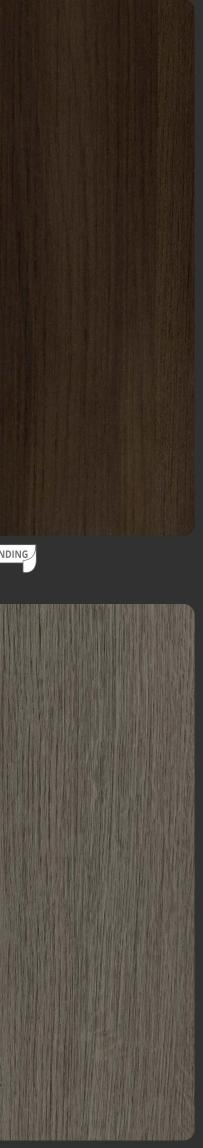





















2130 UB | CANYON PUMILA

NEW

1101 UB | DREAM GREY





1503 UB | RHINE WOOD EDGE BANDING







Get a gl variety

entive Streak





 \rightarrow • \bigcirc \mathbb{U} \bigcirc \bigcirc \bigcirc $\sum \triangleleft$













Panels that will enrich your decor beautifully





1602 UV | GOLDEN BROWN WOOD



1302 UV | PORTUNA GREY









I NATURE REIGN (ZERO TEXTURE)







2112 NR | ONYX PINE EDGE BANDING







mental apped











EARTHEN LOGS (ZERO TEXTURE)





2121 EL | BORNEO TIMBER EDGE BANDING













Creativity for Eternity



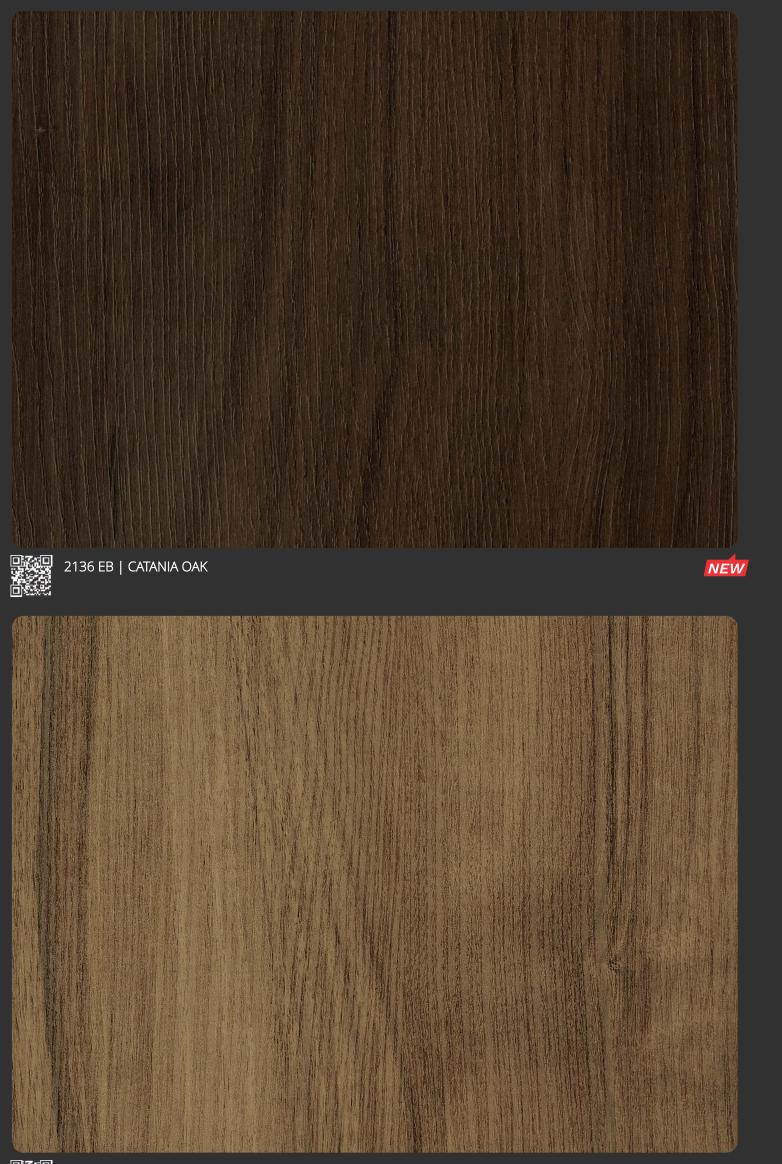








EXOTIC BARK (ZERO TEXTURE)



2103 EB | BROOKS WALNUT

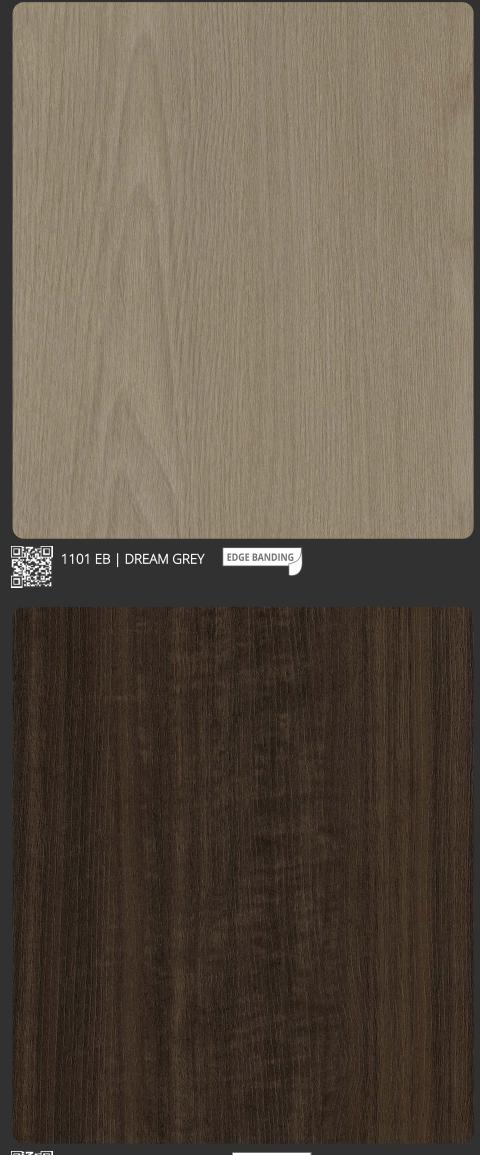














RUSTIC TOUCH (ZERO TEXTURE)





2034 RST | RICHMOND AURA EDGE BANDING











Artistic charm in every detail of the designs





3405 RST | BROWN COLOUR



3408 RST | GREY COLOUR





3402 RST | REDDISH BROWN

 \bigcirc

ascinatin







Designed with

Designed with expertise and love for your decor



3804 UC-LG | WHITE





3804 UC-SF | WHITE













3816 UC-SF | LIGHT BROWN

Winning designs

for every surfsce




	NEW
3819 UC-LG GREY GALORE	















3810 UC-SF | GREY




3813 UC-SF | BLACK CURRANT



UNICORE
















3807 UC-SF | RED



3860 UC-SF | THE BLACK





2124 LG | COLUMBIAN WALNUT











Creative Imagination

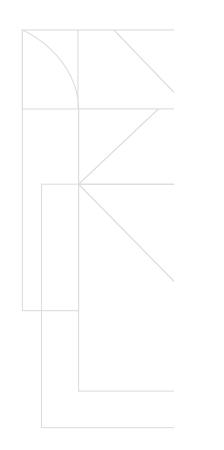
Creations that will rennovate your decor to perfection



















Designs that give an ambience of beauty and brilliance, create signature statements

ish Ronge





²¹³³ LG | PLATEAU APFELBAUM




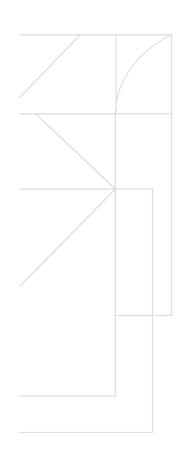






Smort Finishes






A collection that's fresh, novel and enticing, make your decors' engaging and attractive



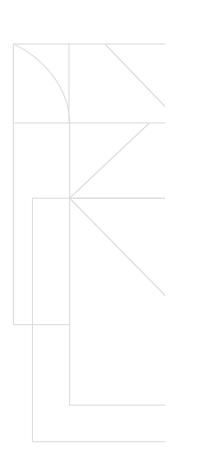















Stunr olutely \mathcal{O}



1803 LG | GROUNDED HINOKI







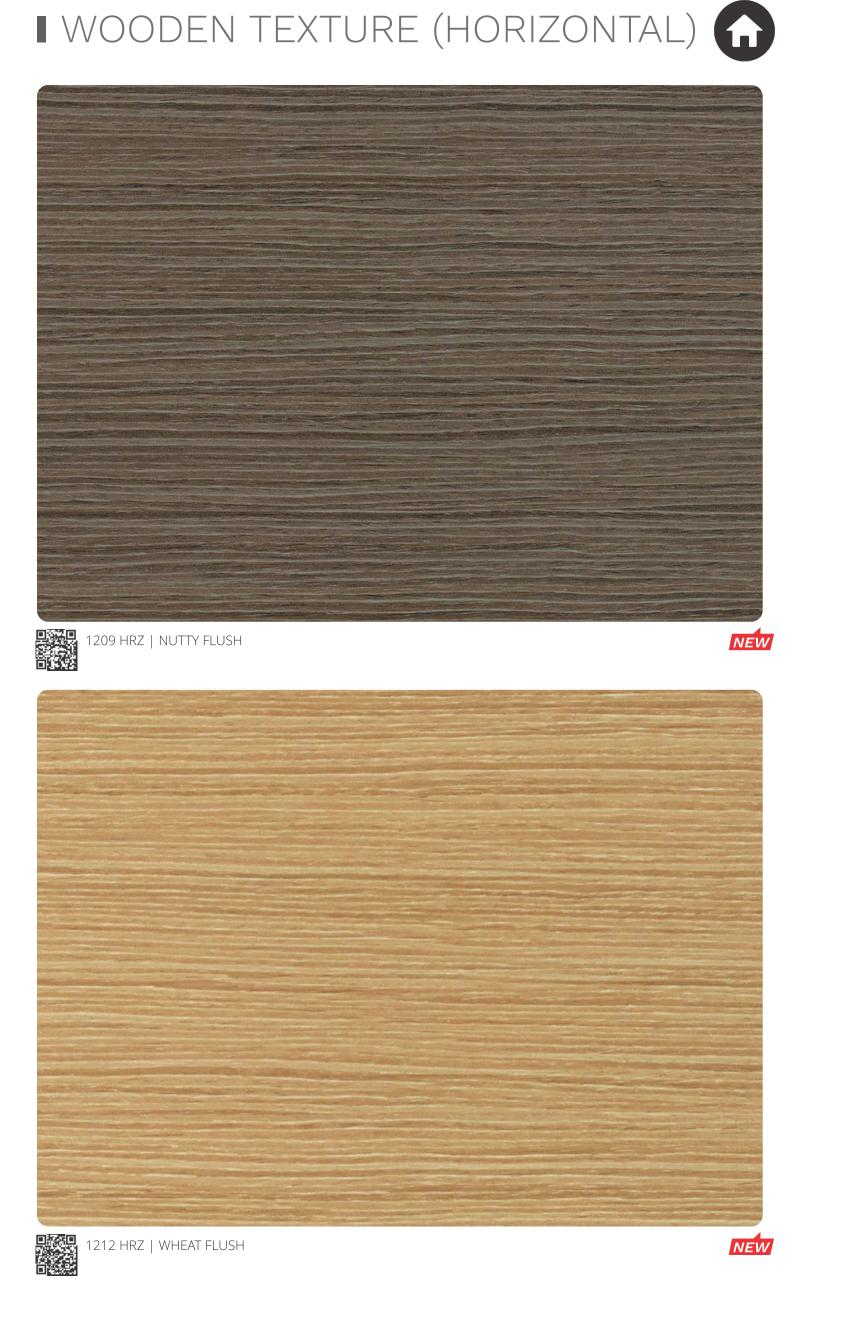










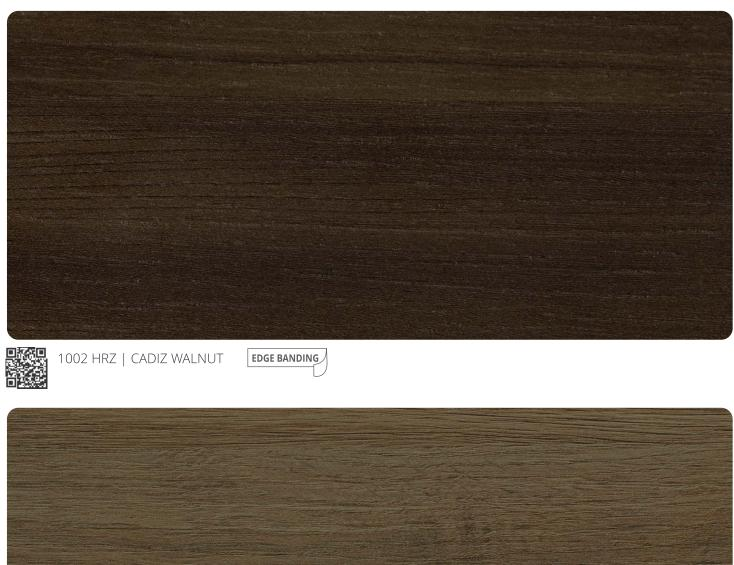




Live with the pleasure of creativity

2121 HRZ | BORNEO TIMBER EDGE BANDING

Charming Details









■ WOODEN TEXTURE (HORIZONTAL)





Feel inspired with our creativity







Cover your ho of our creation









1203 HRZ | GALLANTRY WOOD EDGE BANDING











2112 AV | ONYX PINE EDGE BANDING



2118 AV | BURNISHED TEAK EDGE BANDING



2103 AV | BROOKS WALNUT

Our talent will create a charming and delightful aura for your home













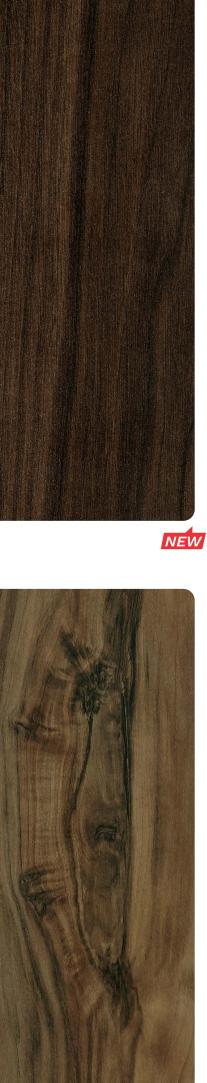
2136 AV | CATANIA OAK
















































ABSTRACT





2511 LG | MUSTARD FABRIA
















1713 LG | COLORADO PINE EDGE BANDING

Luxuriance in every design

A range that spells voguish style, all that's trending is here









1602 LG | GOLDEN BROWN WOOD







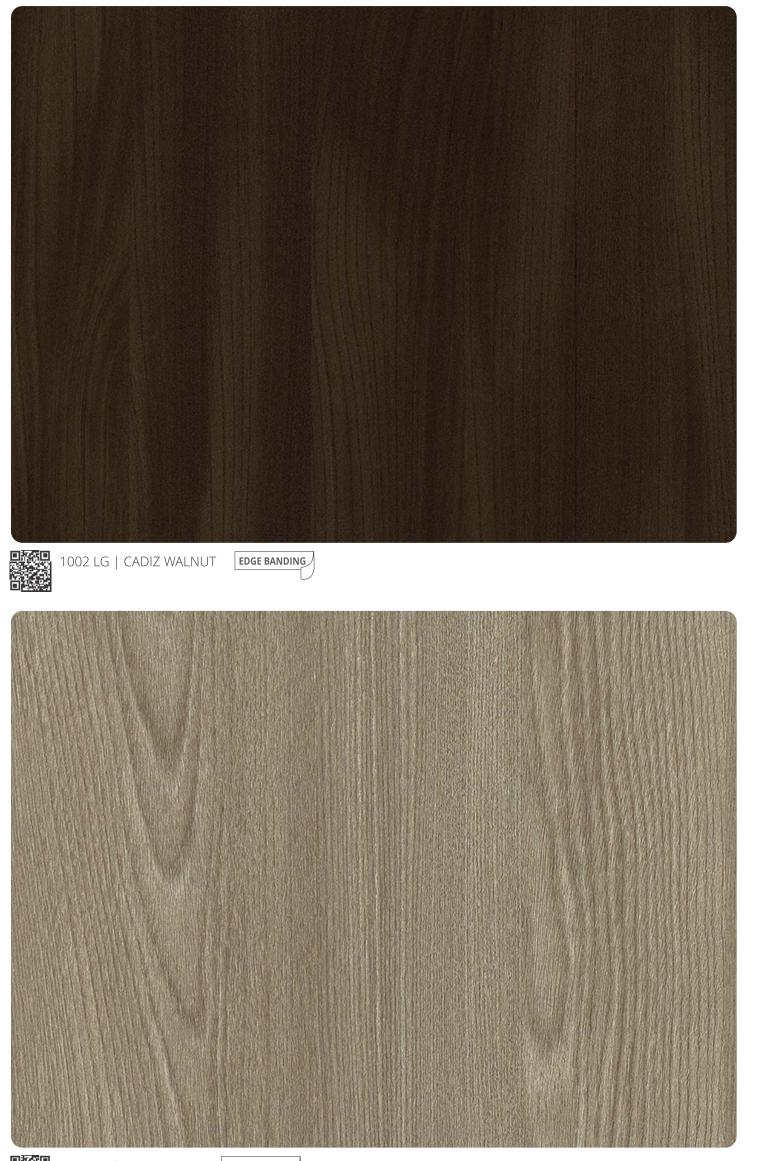


1005 LG | ELITE WOOD













2034 LG | RICHMOND AURA EDGE BANDING






1101 LG | DREAM GREY EDGE BANDING

Ebullience that captivates your senses

Give your spaces the much desired decor quotient with laminate designs that stand apart











2316 LG | BIRDS EYE MAPLE






2406 LG | AMER PARADISE




















2310 LG | GOLDEN BIRCH EDGE BANDING

ARTISTIC

Styles designed with delightful elegance



Crafted wi to adorn y



2106 LG | ONTARIO OAK EDGE BANDING









□ 716 LG | CLASSIC WOOD



2031 LG | BLACK BIRCH EDGE BANDING



























Decorative designs made with love for creative elegance



1404 SF | INNATE GREY









1401 SF | AMRICANO WOOD



















1002 SF | CADIZ WALNUT



1101 SF | DREAM GREY



1203 SF | GALLANTRY WOOD



1302 SF | PORTUNA GREY



SUEDE FINISH



Delightful Designs to Elevate your senses Enhance your decor with a blast of subtlety



2103 SF | BROOKS WALNUT



2106 SF | ONTARIO OAK












NG














3405 SF | BROWN COLOUR

A 1401-5















NG







2112 SF | ONYX PINE



1305 SF | STELLA WOOD






2118 SF | BURNISHED TEAK



3402 SF | REDDISH BROWN










3824 FOILS | YELLOW GOLD





All that is exceptional, all that is trending is here for you to possess proudly




CORINTH LEATHER



3581 CL | THE BROWN











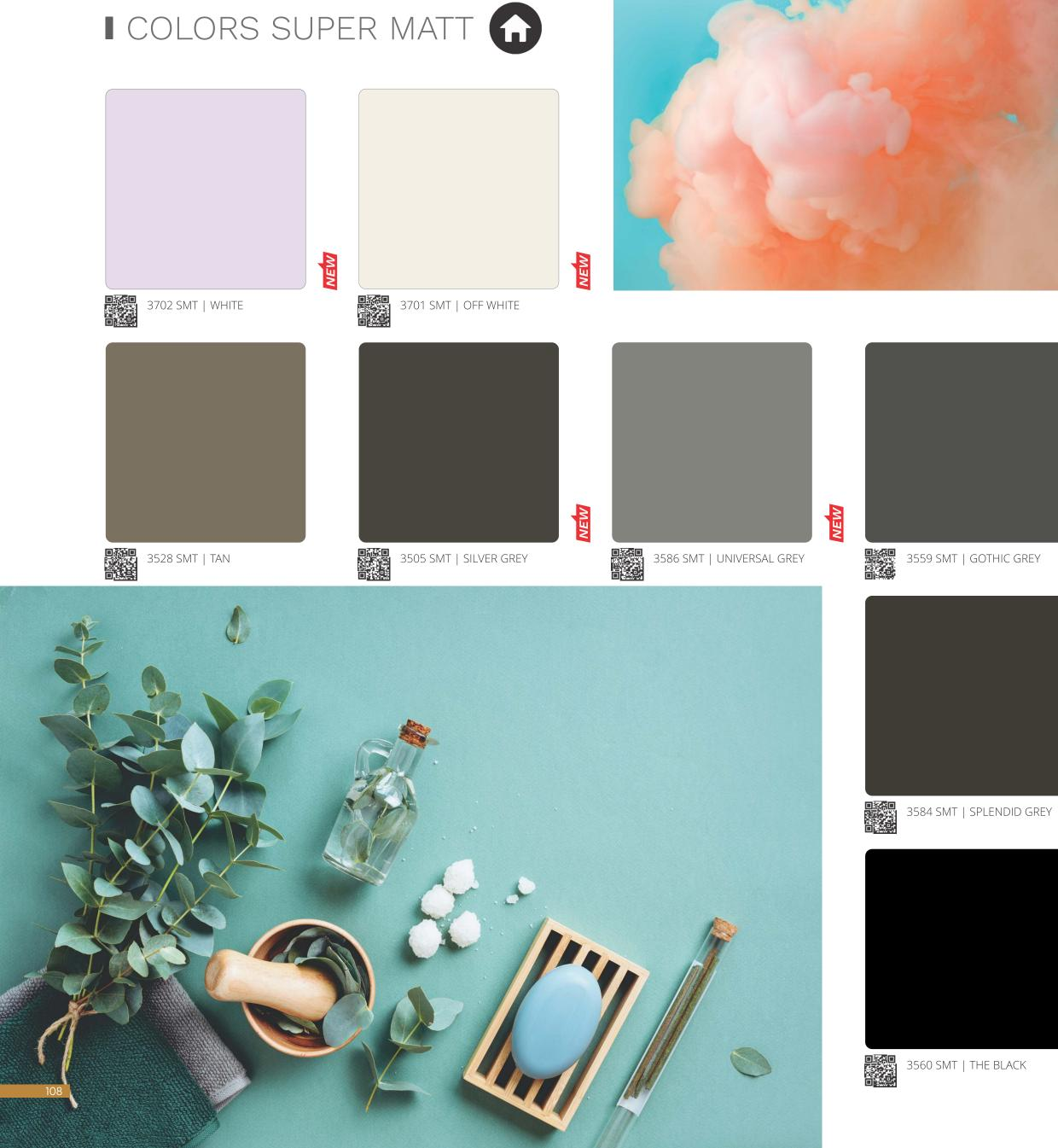


3586 CL | UNIVERSAL GREY




3560 CL | BLACK







ABSTRACT





NEW

NEW





SOLIDS LUX GLOSS

3702 SLG	3602 SLG ★	3701 SLG	3601 SLG ★	3501 SLG
WHITE	ABOSULTE WHITE	OFF WHITE	PEARL WHITE	THE IVORY
3511 SLG ★	3528 SLG	3583 SLG ★	3568 SLG ★	3588 SLG *
TUSK IVORY	TAN	BEIGE	CREAMY BROWN	KHAKI
S508 SLG ★	3509 SLG ★	3581 SLG ★		derful
DEER	CHOCOLATE	THE BROWN		ppeal
3586 SLG	3559 SLG	3505 SLG	3584 SLG ★	3507 SLG ★
UNIVERSAL GREY	GOTHIC GREY	SILVER GREY	SPLENDID GREY	ELEGANT GREY
3575 SLG ★	3562 SLG ★	3582 SLG	3526 SLG ★	3573 SLG ★
SERENE BLUE	PLEASENT TURQOISE	COBALT	BACKPACK BLUE	NIGHTTIME BLUE



NEW

NEW

★ AVILABLE ONLY ON DEMAND













BASKETBALL ORANGE





OREPE PINK





SOLIDS SUEDE FINISH

3702 SOLIDS SF	3602 SOLIDS SF	3701 SOLIDS SF	3601 SOLIDS SF	3501 SOLIDS SF
WHITE	ABOSULTE WHITE	OFF WHITE	PEARL WHITE	THE IVORY
3511 SOLIDS SF	3528 SOLIDS SF	3583 SOLIDS SF	3568 SOLIDS SF	3588 SOLIDS SF
TUSK IVORY	TAN	BEIGE	CREAMY BROWN	KHAKI
3508 SOLIDS SF	3509 SOLIDS SF	3581 SOLIDS SF	Creative may	gnificence
DEER	CHOCOLATE	THE BROWN	and everlast	ing charm
3586 SOLIDS SF	3559 SOLIDS SF	3505 SOLIDS SF	3584 SOLIDS SF (EXT)	3507 SOLIDS SF
UNIVERSAL GREY	GOTHIC GREY	SILVER GREY	SPLENDID GREY	ELEGANT GREY
3575 SOLIDS SF	3562 SOLIDS SF	3582 SOLIDS SF	3573 SOLIDS SF	3526 SOLIDS SF
SERENE BLUE	PLEASENT TURQOISE	COBALT	NIGHTTIME BLUE	BACKPACK BLUE









3516 SOLIDS SF CREAM YELLOW





BASKETBALL ORANGE





CREPE PINK






Image: 3589 SOLIDS SF (EB)Image: DEW GREEN



AVAILABLE TEXTURES



ABSTRACT



NUBILE TREEN



ELITE WOOD



EARTHEN LOGS



LAVISH COPSE



STONCRETE



URBANIA



EXOTIC BARK



MODERN GREENS



ANTIQUE GROVE



NATURE'S GROVE



URBAN VENZA



RUSTIC TOUCH



WOOD SENSE



NATURE REIGN



WOODEN TEXTURE (HORIZONTAL)





EDGE BANDING

DNG

BAN EDGE



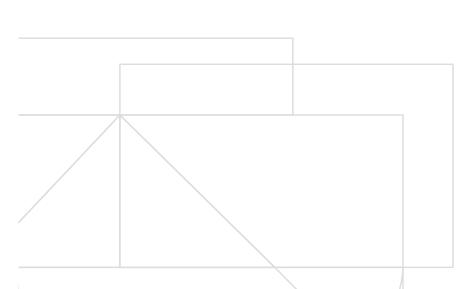
ALLURA VENEER




SUEDE FINISH



CORINTH LEATHER





ABSTRACT

UNICORE


COLORS SUPER MATT



FABRICHE




LUX GLOSS



METALLIC

FOIL







INDEX

Design No.	Finish	Page No.
1002	EW	59
1002	EL	66
1002	HRZ	89
1002	LG	98
1002	SF	103
1005	EW	58
1005	AV	92
1005	LG	97
1005	SF	103
1008	AG	41
1008	NT	45
1008	SF	102
1012	SF	102
1101	UB	60
1101	EB	69
1101	LG	98
1101	SF	103
1104	UV	62
1104	LG	80
1104	AV	93
1104	SF	103
1203	EL	67
1203	HRZ	91
1203	AV	92
1203	SF	103
1206	UB	61
1206	LG	99
1206	SF	103
1209	HRZ	88
1212	HRZ	88
1302	UV	63
1302	EL	66
1302	SF	103
1305	HRZ	90
1305	AV	92
1305	LG	101
1305	SF	105
1401	UB	61
1401	HRZ	90
1401 1401	LG SF	97
1401	EW	103 57
1404	UV	63
1404	SF	103
1503	UB	61
1503	HRZ	91
1503	LG	96
1503	SF	103
1506	NR	65
1506	LG	96
1506	SF	104
1602	UV	63
1602	LG	97
1602	SF	104
1605	NR	64
1605	EL	67
1605	LG	97
1605	SF	104
1611	UV	62
1611	LG	96
1611	SF	104
1713	NR	64
1713	AV	92
1713	LG	92
1713	SF	104
1715	EB	69
1716	LG	101
1716	SF	101
1801	NR	64
1801	LG	98
1801	SF	104
1007	NT	43
1803		07
1803 1803 1803	LG SF	83 102

Design No.	Finish	Page No.
1806	LG	74
1806	SF	102
1902	LC	34
1902	EW	59
1902	EB	69
1902	LG	99
1902	SF	104
1905	RST	70
1905	SF	104
1911	ABS	12
1914	LC	34
1914	SF	102
1917	AG	40
1917	LG	76
1917	SF	102
1923	SMT	08
1926	LG	08
1929	SMT	09
2031	RST	70
2031 2034	LG RST	101 70
2034	LG	98
2034	SF	104
2103	EB	68
2103	AV	92
2103	LG	97
2103	SF	104
2106	EW	59
2106	HRZ	91
2106	LG	101
2106	SF	104
2112	AG	40
2112	NT	43
2112	NR	64
2112	HRZ	90
2112	AV	92
2112	LG	100
2112	SF	105
2118	UB	61
2118	AV	92
2118	SF	105
2121	EL	66
2121	HRZ	89
2121 2121	AV LG	92 101
2121	SF	101
2124	LC	33
2124	MG	35
2124	NR	65
2124	LG	74
2124	SF	102
2127	NT	42
2127	UV	62
2127	LG	84
2127	SF	102
2130	LC	32
2130	MG	36
2130	NT	44
2130	UB	60
2130	LG	81
2130	SF	102
2133	LC	33
2133	MG	36
2133	EL	67
2133	LG	79
2133	AV	93
2133 2136	SF	102 37
2136	MG AG	37
2136	NT	44
2136	EB	68
2136	LG	82
2136	AV	93
2136	SF	102
2139	AG	38

Design No.	Finish	Page No.
2139	NT	45
2139	EW	58
2139	LG	78
2139	SF	102
2205	LG	101
2211 2310	LG RST	98 70
2310	LG	100
2310	SF	105
2313	LG	100
2316	MG	37
2316	LG	99
2316 2403	SF	102
2403	LG	99
2406	SF	102
2415	LG	100
2502	ABS	95
2502	LG	95
2511	ABS	95
2511 2601	LG SC	95 26
2601	LG	20
2601	SMT	29
2613	SC	26
2613	LG	29
2613	SMT	29
2616 2616	SC	16
2616	LG SMT	17 17
2619	LG	18
2619	SMT	18
2619	SC	19
2703	SC	20
2703	SMT	21
2703 2712	LG	21 22
2712	SMT	22
2712	SC	23
2715	SC	27
2715	LG	29
2715	SMT	29
2718 2718	SC LG	27 29
2718	SMT	29
2802	LG	85
2805	ABS	11
2808	LG	85
2901	LG	46
2901	SF	46
2904 2904	SF LG	46 46
2904	SF	46
2907	LG	46
3012	SC	24
3012	LG	28
3012	SMT	28
3015	SC	25
3015 3015	LG SMT	28 28
3015	SIMI	28
3018	LG	28
3018	SMT	28
3102	FB	94
3102	SF	94
3105	FB	94
3105 3114	SF FB	94 94
3114	SF	94
3201	NG	51
3204	NG	50
3213	NG	51
3216	NG	50
3303	WS	53
3306	WS	52

Design No.	Finish	Page No.
3309	WS	53
3402	RST	71
3402	AV	93
3402	SF	105
3405	RST	71
3405	SF	105
3408	RST	71
3408 3501	SF SLG	105 110
3501	SOLID SF	110
3502	SLG	111
3502	SOLID SF	113
3503	SLG	111
3503	SOLID SF	113
3505	SMT	108
3505 3505	SLG	110
3505	SOLID SF SLG	112 110
3507	SOLID SF	110
3508	SLG	110
3508	SOLID SF	112
3509	SLG	110
3509	SOLID SF	112
3511	SLG	110
3511 3513	SOLID SF SLG	112 111
3513	SOLID SF	113
3513	SLG	113
3514	SOLID SF	113
3515	SLG	111
3515	SOLID SF	113
3516	SLG	111
3516	SOLID SF	113
3517 3517	SLG SOLID SF	111
3517	SULID SF	113
3519	SOLID SF	113
3523	SLG	111
3523	SOLID SF	113
3524	SLG	111
3524	SOLID SF	113
3525 3525	SLG SOLID SF	111 113
3526	SUCID SF	110
3526	SOLID SF	112
3528	CL	107
3528	SMT	108
3528	ABS	109
3528	SLG	110
3528 3559	SOLID SF	112
3559	SMT SLG	108 110
3559	SOLID SF	110
3560	GS	55
3560	MGS	55
3560	CL	107
3560	SMT	108
3560	ABS	109 111
3560 3560	SLG SOLID SF	113
3562	SLG	110
3562	SOLID SF	112
3568	SLG	110
3568	SOLID SF	112
3573	SLG	110
3573	SOLID SF	112
3574 3574	SLG SOLID SF	111 113
3575	ABS	109
3575	SLG	110
3575	SOLID SF	112
3578	SLG	111
3578	SOLID SF	113
3579	SLG	111
3579	SOLID SF	113

Design No.	Finish	
3580	SLG	
3580	SOLID SF	
3581	CL	
3581	ABS	
3581	SLG	
3581	SOLID SF	
3582	SLG	
3582	SOLID SF	
3583	SLG	-
3583 3584	SOLID SF	
3584	SMT ABS	
3584	SLG	
3584	SOLID SF	
3585	CL	
3585	SLG	
3585	SOLID SF	-
3586	GS	
3586	CL	
3586	SMT	
3586	SLG	
3586 3587	SOLID SF	
3587	SLG SOLID SF	
3588	SLG	
3588	SOLID SF	
3589	SLG	
3589	SOLID SF	
3590	SLG	
3590	SOLID SF	
3591	ABS	
3591	SLG	-
3591	SOLID SF	-
3592	SLG	
3592	SOLID SF	
3593 3593	SLG SOLID SF	
3601	SLG	
3601	SOLID SF	
3602	SLG	
3602	SOLID SF	
3649	MS	
3652	MS	
3655	MS	
3676	MS	
3681	MS	
3682	MS	
3701	GS MGS	
3701 3701	SMT	
3701	SLG	
3701	SOLID SF	
3702	SMT	
3702	SLG	
3702	SOLID SF	
3801	UC-LG	
3801	UC-SF	
3804	UC-LG	
3804	UC-SF	
3807 3807	UC-SF UC-LG	
3810	UC-SF	
3810	UC-LG	
3813	UC-SF	
3813	UC-LG	
3816	UC-LG	
3816	UC-SF	
3819	UC-SF	
3819	UC-LG	
3821	FOILS	
3822	FOILS	-
3823	FOILS	
3824	FOILS	
3860 3860	UC-LG UC-SF	
0000	00.51	

TECHNICAL SPECIFICATIONS

PROPERTIES	SPECIFIED VALUES AS PER IS:20146-1995, TYPE S, HGS	MANILAM CONFORMS	SPECIFIED VALUES AS PER IS:20146-1995, TYPE S, HGS	MANILAM CONFORMS
Resistance to surface wear	350 (Revolutions)	\checkmark	350 (Revolutions)	\checkmark
Resistance to immersion in boiling water - Mass increase (%) - Thickness increase (%) - Appearance	10.0 (Maximum) 11.8 (Maximum) Not worse than 4	\checkmark	10.0 (Maximum) 11.8 (Maximum) Not worse than 4	\checkmark
Resistance to dry heat (180°C)	Not worse than 4	\checkmark	Not worse than 4	\checkmark
Dimensional stability at deviated temperature - Longitudinal (%) - Transverse (%)	0.55 (Maximum) 1.025 (Maximum)	\checkmark	0.44 (Maximum) 0.86 (Maximum)	\checkmark
Dimensional stability at 20°C - Longitudinal (%) - Transverse (%)	0.375 (Maximum) 0.60 (Maximum)	\checkmark	0.31 (Maximum) 0.49 (Maximum)	\checkmark
Resistance to impact by small diameter ball	20 N (Minimum)	\checkmark	20 N (Minimum)	\checkmark
Resistance to cracking	Not worse than 4	\checkmark	Not worse than 4	\checkmark
Resistance to scratching	2 N (Minimum)	\checkmark	2 N (Minimum)	\checkmark
Resistance to staining	Not worse than 5	\checkmark	Not worse than 5	\checkmark
Resistance to color change (wood standards) - In Xenon arc light - In enclosed carbon arc light	Not worse than 6 Not worse than 5	\checkmark	Not worse than 6 Not worse than 5	\checkmark
Resistance to cigarette burns	Not worse than 3	\checkmark	Not worse than 3	\checkmark
Resistance to steam	Not worse than 4	\checkmark	Not worse than 4	\checkmark
Appearance	Should be free from foreign particles	\checkmark	Should be free from foreign particles	\checkmark

Disclaimer:

factories before quoting. Advance notice of intended discontinued items will be made known to our regular High pressure Laminates are meant for indoor use only. Avoid using on areas exposed to direct sunshine or light reflective areas. Limited warranty: Manilam warrants that, under normal use and services, the material and workmanship of their products shall confirm to the standards set forth on the applicable technical data sheet for a period of twelve (12) months from the date of sale to the first consumer purchaser. Dealers and distributors are provided with the technical data sheets, which contain specific standards of performance for the product. In the event that a product does not perform as warranted, the purchaser's sole remedy shall be

Prices vary with respect to type, finish, thickness, size and colour. Please consult with our branches / dealers / limited to repair or replacement of all or any part of the product, which is defective, at the manufacturer's sole discretion. This warranty is not transferable, and expires upon resale or transfer by the first consumer customers. Our company shall not be held liable for any consequences resulted from disruption of supply. purchaser. This warranty shall not apply to defects or damage arising from any of the following: Accidents, abuse or misuse, exposure to extreme temperature, improper fabrication or installation, improper maintenance. No other warranties, expressed or implied, are made. Under no circumstances shall the manufacturer be liable for any loss or damage arising from the purchase, use, or inability to use this product, or for any special, indirect, incidental, or consequential damages. No fabricator, installer, dealer, agent or employee of Manilam has authority to modify the obligation or limitation of this warranty.



1	1002
2	1002
3	1005
4	1101
5	1101
6	1104
7	1203
8	1302
9	1401
10	1404
11	1404
12	1503
13	1506
14	1602
15	1605
16	1611
17	1713
18	1902
19	1902
20	1905
21	2031
22	2034
23	2106
24	2112
25	2118
26	2121
27	2310
28	3012
29	3015
30	3018
31	3019
32	3204
33	3216
34	3306
35	3309
36	3575
37	3588
38	3589

Last Page 117

EDGE BANDING CODES OF REHAU

Cadiz Walnut	331P	
EL-Cadiz walnut	147P	968P
Elite wood	568P	661P
VB Dream Grey	458P	
EB- Dreamy Grey	632P	484P
UV-CEPA Wood	726P	
Gallentry Wood	746P	
SF-Portuna Grey	086P	294P
American Wood	826P	
Innate Grey	329P	
UV- Innate Grey	181P	200P
Rhine Wood	268P	
SF-Beige Pine	407P	
UV Golden Brown	037P	692P
California Pine	382P	
Rich Cocoa Wood	607P	
Colorado Pine	107P	
Repo Walnut	644P	
EB- Pepo Walnut	644P	637P
SF-Natural Birch	726P	
SF-Black Birch	705P	
RST-Richmond Aura	347P	296P
Ontzania Fern	689P	
Oxy Pine	331P	248P
VB Barnished Oak	284P	
Borneo Timber	127P	738P
RST-Golder Birch	485P	
SC NaplePietra	575P	610P
SC Corsica Pietra	734P	
SC Grey pietra	705P	
SF- Garnet Red	75619	110131
Boston Oak	399P	289P
Honey Oak	475P	
Russet Fern	155P	635P
Choca Fern	689P	
Serene Blue	75614	110219
Khaki Hue	75645	
Dew Green	75742	













DECORATIVE PANEL

Factory : B.P Industries (Plyboards) Pvt. Ltd. Village: Attamanda, Bhojipura, Bareilly, U.P, India

Registered Office : Manilam Industries Pvt. Ltd. 46, B. B. Ganguly Street, Room No.9, Fifth Floor, Kolkata (WB) - 700012

Ph: 8448448917 | email: enquiry@manilam.com

www.manilam.com



@manilamdecorativepanel







Scan this QR to see Social Media accounts